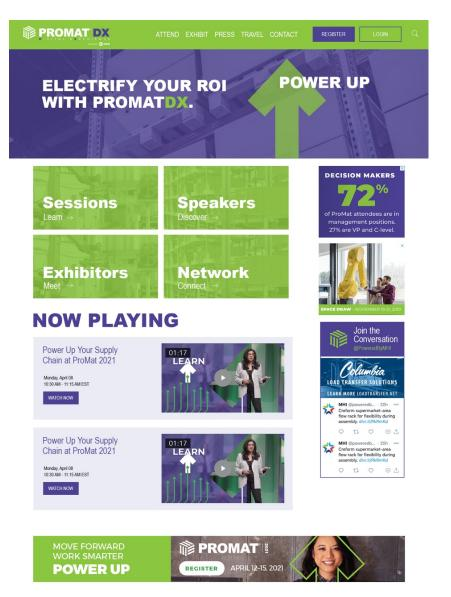
WHEN THE SUPPLY CHAIN WORLD NEEDS MORE AGILITY AND RESILIENCY, IT POWERS UP HERE.

April 12–16, 2021 PROMATSHOW.COM



State-of-the-Art Digital Platform

Attending ProMatDX is your unrivaled opportunity in 2021 to find solutions, connect with your peers and leading solution-providers and learn the latest trends and technologies that will take your supply chain to the next level of success.

Only at ProMatDX, you can:

—Experience the latest solutions from over 500 of the leading solution providers in product showcases including live chat and digital product demos of the latest technologies and innovations

—Learn the latest ideas driving resiliency and efficiency in thought-provoking keynotes and in more than 100 digital seminars on emerging technologies like IoT, AI, robotics and automation

—Connect with solutions tailored to your specific needs with AI-matchmaking and request personalized video meetings with you and your team to take a deeper dive with solution-providers of your choice

—Build strong business partnerships with suppliers from around the world

ProMatDX & Grip Matchmaking





Agenda:

- How it Works •
 - _
 - Benefits of the platform Access Grip Matchmaking from OEP Onboard new users on the platform Navigate the matchmaking platform -
 - -
 - -
- **Best Practices** •
 - -
 - Update user profile Customize calendar availability -
- ۲
- Networking Capabilities Recommended for you Sponsor Profiles in Grip Schedule a meeting

 - -
 - My Schedule My Connections / Chat Virtual meeting room -
 - -





How it Works

Benefits of the Grip Matchmaking Platform:



The self-learning AI-powered matchmaking engine will deliver smart recommendations for connections based on professional goals and interests of visitors.



The intuitive interface allows visitors to easily interact with each other in the platform through virtual meetings pre-show and during the show.



Develop a tailor made value proposition for different types of visitors to provide a curated experience.



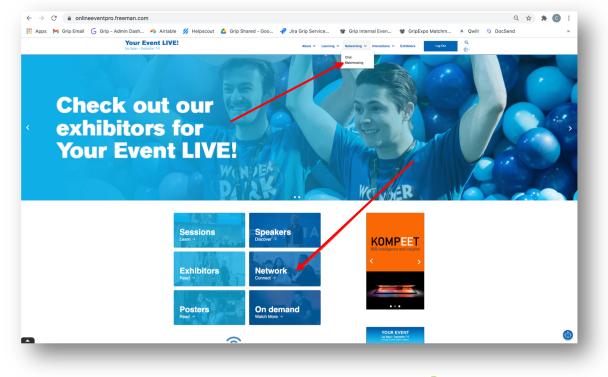


Access Grip Matchmaking from ProMatDX Platform

Users can access the Grip Matchmaking from one of two ways on the ProMatDX Freeman Online Event Platform:

- Click "Networking" and then "Matchmaking" from the top navigation bar
- 2. Click "**Network**" from the tiles below

The user will be directed to the Grip Matchmaking platform to start networking.







Onboard new users on the platform

- 1. The Grip Platform will contain all the demographics collected during attendee registration.
- First time visitors will be asked a series of questions (such as Professional Category and Product Interests) that will be used to enrich their profile and provide high-quality recommendations.
- 3. All users must provide consent to share data for the intelligent matchmaking.
- 4. Start networking

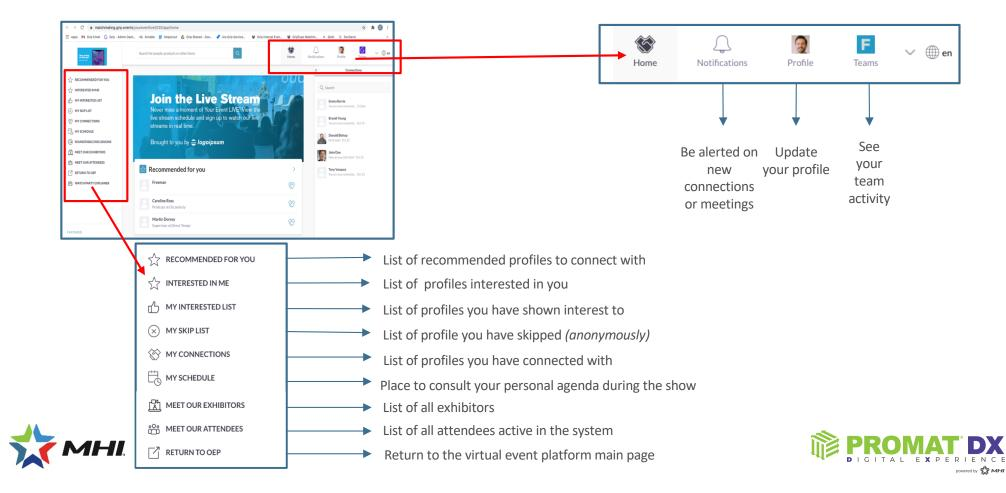
Note: Users will be able to edit their profile also once in the platform



Norman State	Search for people, products or other items Q Home Notifications Profile Teams
☆ RECOMMENDED FOR YOU ☆ INTERESTED IN ME ♪ MY INTERESTED LIST ◇ MY SKIP LIST ◇ MY CONNECTIONS □ MY SCHEDULE ○ ROUNDTABLE DISCUSSIONS □ MEET OUR EXHIBITORS ○ REET OUR ATTENDEES ○ RETURN TO OEP ○ WATCH PARTY EXPLAINER	Complete your profile Please complete your profile as thoroughly as possible. The more we know about you, the better we can match you to the best people to meet. Protesional Category Technology Interest Development, Digital, Engineering Complete June 2010 Complete your your as the information received from you, from social accounts you authorize us to access, from the event organizer, and you prote you with a personalized experience. If you consent to statistics and analysis about use, we vill also aggregate data about your use with other's usage data - this will not dentify you infordually. Please event Grain Prove Policy (http://picewnts.privacy- policy/) for more details of how your data is being used and your rights.
FEATURED Freeman Co Creator of Online Event Pro!	By choosing 'Start Networking' you agree to our Terms & Conditions.



Navigate the Matchmaking Platform



Best Practices - Update ProMatDX User Profile

It is critical for users to update their profile with the requested information to ensure the best experience during the event and to increase the chances for meaningful recommendations.

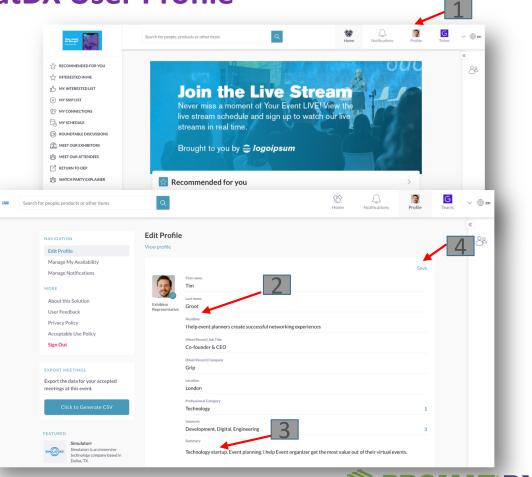
- 1. Click on "Profile"
- 2. Fill in the requested information
- 3. Add a Summary
- 4. Click "Save"

Profile Information Needed:

- Headshot Picture
- Headline (max: 140 characters)
- Professional Category
- Interests
- Summary (max: 2000 characters)

Note: These are the fields imported from registration currently: Name/Last name/Job title/Company/ Demographics/Product Interest





DIGITAL EXPE

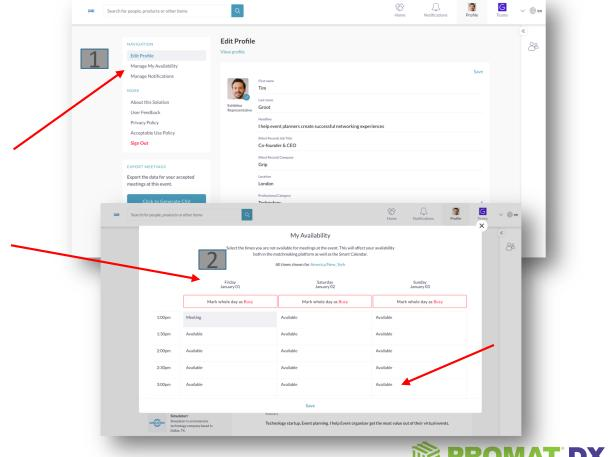
ed by 📩 MHI

Best Practices - Customize Calendar Availability

Users are able to customize their calendar availability to help streamline appointment settings.

- Within your profile, click "Manage My Availability."
- Block off any dates/times you are unavailable to schedule meetings, so they will not appear when another user requests a meeting with you.

Meeting times will be displayed in the users local time.





DIGITAL EXPERIENCE

Networking Capabilities - Recommended for You

☆

☆

மீ

 \otimes

8 []

0

r E

 \square

ŝ

Grow your network by connecting with other users before and during the live event.

- 1. Go to "Recommended for you"
- 2. Click "*Show Interest*" with users you would like to connect with. If there is mutual interest, they will become a connection and you are able to chat.
- 3. Click "*Skip*" if the user is not relevant and there is no need to connect. (*skipping will be anonymous and can also be un-done by going to 'My Skip list'*)
- 4. "Request a meeting" directly (no need to be connected in order to request meetings)

Note: As a user engages with the platform, the recommendations served get smarter through Grip's powerful AI technology.



Your event on the go? Amount was	Search for people, products or other items	Q Solution	No
RECOMMENDED FOR YOU INTERESTED IN ME MY INTERESTED LIST MY SKIP LIST MY CONNECTIONS	Recommended for You Image: Structure Structure Image: Show Interest	4 ★ Skip C Request a meeting	
MY SCHEDULE ROUNDTABLE DISCUSSIONS MEET OUR EXHIBITORS MEET OUR ATTENDEES RETURN TO OEP	Professional Category Technology Interests Digital		
WATCH PARTY EXPLAINER	Joni Hill Exhibitor Representative Director at Attendment	Skip	
_	Show Interest	PROMAT	DX

oowered by 🛣 MHI

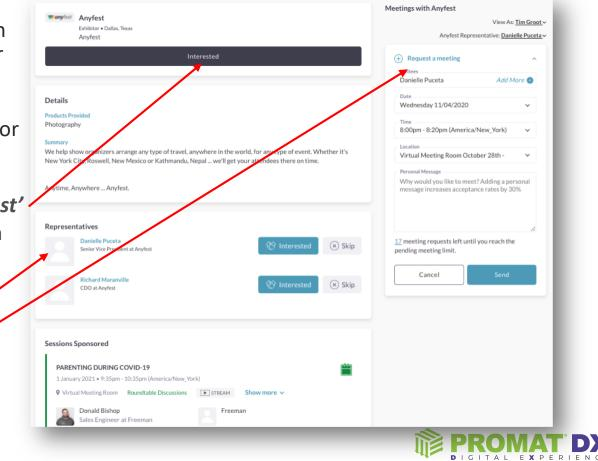
Networking Opportunities - Sponsor Profiles in Grip

Attendees can schedule meetings with exhibitors from the Meet Our Sponsor section or Schedule a Meeting on the exhibitor profile page. The meeting scheduling will function be the same for all users.

Attendees will be able to show *'interest'* in a company's profile to connect with that company.

Attendees can message and request a meeting with sponsor representatives.



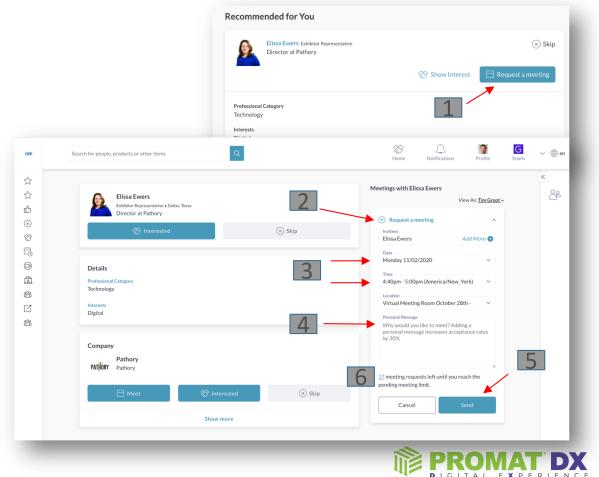


powered by 🏷 MHI

Networking Capabilities - Schedule a Meeting

Schedule meetings pre-show to be held during the live event. Meetings can be requested with specific users or company representatives or at the general company level.

- 1. Click "*Request a Meeting*" to schedule time to meet.
- 2. Click on the (+) Request a meeting link
- 3. Select date a time
- 4. Add a personalized message to improve engagement
- 5. Click "**Send.**" As soon as you schedule a meeting you can add additional attendees, by staying on the page or at a later time
- 6. The meeting request limitation is there to improve the user experience and allow all attendees the same amount of meeting opportunities.



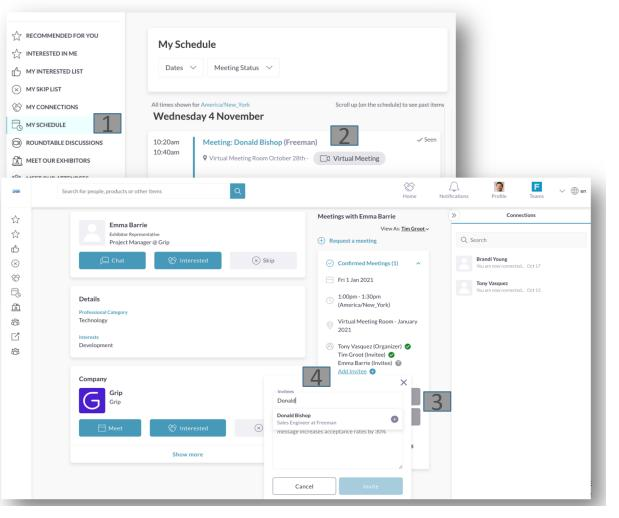
d by 🛣 MHI



Networking Capabilities - My Schedule

To join a meeting previously scheduled, users will go to "My Schedule" on the navigation or home page reminders.

- 1. Click "My Schedule"
- 2. Click on the meeting in the list
- 3. The meeting room will be available 5 min prior to the scheduled time
- 4. Users can add other participants to the original meeting invitation. (*up to 10 at the same time, to a total of 50*)

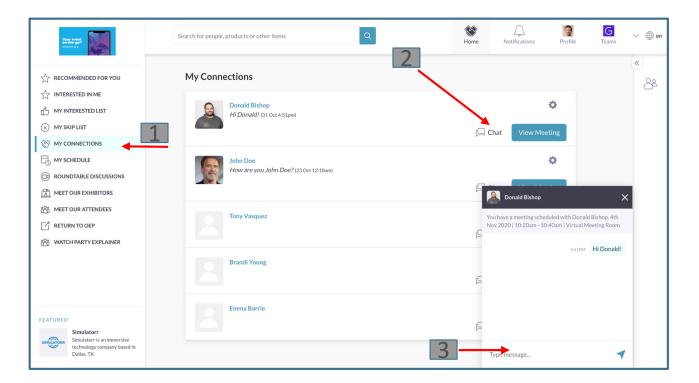




Networking Capabilities - My Connections / Chat

Once you connect with other users, you are able to live chat with them 1:1

- 1. Click "*My Connections*" on the left-hand sidebar
- 2. Search for the connection you'd like to chat with and click "*Chat*"
- 3. A chat box will appear to allow you to engage in a live chat.







Networking Capabilities - Virtual Meeting Room

All meetings are directly embedded in the platform and powered by Whereby.

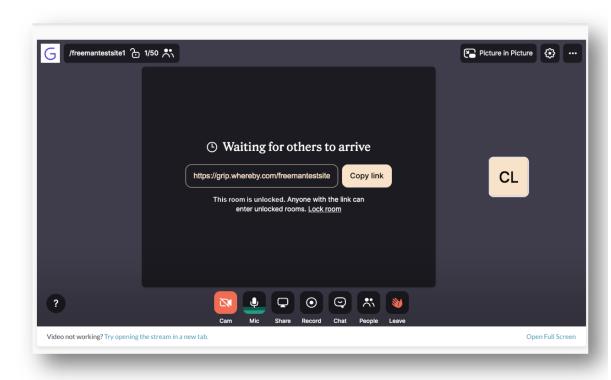
No need to download or install anything to use the virtual meeting rooms. Meeting room can host up to **50 people**.

Functionalities supported:

- Camera
- Microphone
- Screenshare
- Chat

Note: Only web-based url/links can be shared using the meeting chat. (no files or documents uploads)







FAQs

MATCHMAKING

Q: What data is used to build matchmaking profiles?

A: During the registration process, registration data flows into the matchmaking engine. Then, once the attendee logs in to the ProMatDX platform, they will SSO into the Matchmaking component, where they'll opt in and complete any additional profile information. Name, email and Specialty will pull in from reg, onboarding questions are present, profile to complete in Grip for better recommendation opportunities.

Q: Matchmaking privacy concerns:

A: Users must opt-in.

PLATFORM ACCESS

Q: *Will the platform be available to schedule meetings globally 24/7?* **A:** Yes, but only over the ProMatDX event dates.

Q: When will I have access to the platform?A: You will have access to the platform starting on March 12, 2021.

Q: *Will the platform be available after the live event is over* **A:** Yes, Grip access will be available for 7 days after ProMatDX.



